Communication Beginnings

COMMUNICATION BEGINNINGS

An Introductory Listening and Speaking Text for English Language Learners

DELLA JEAN ABRAHAMS

Portland State University Library Portland, OR



Communication Beginnings by Della Jean Abrahams is licensed under a <u>Creative</u> <u>Commons Attribution-NonCommercial 4.0 International License</u>, except where otherwise noted.

© 2018 Della Jean Abrahams

DEDICATION

This book is dedicated to my parents for teaching me the importance of education and to Emad Albidah for reminding me how joyous learning a new language can be.

Thank you also to the Portland State University Library for the PDXOpen publishing grant and to Karen Bjork for assisting with the process so graciously. A thank you also to Dr. Nike Arnold and her graduate Materials Design course for collaborating on this project with me, and most of all a huge thank you to the Intensive English Language Program at PSU for introducing me to hundreds of English language learners from every corner of the globe, many of whom continue to inspire me to this day.

CONTENTS

	Accessibility Statement	vi
1.	Learning English at a University	1
2.	Introductions and Greetings	16
3.	Talking about Travel and Experiences	35
4.	Discussing food	54
5.	Describing places around Town	74
6.	Communicating about Hobbies and Routines	98
7.	Discussing Jobs	112
	Script and Answer Key	130

ACCESSIBILITY STATEMENT

PDXScholar supports the creation, use, and remixing of open educational resources (OER). Portland State University (PSU) Library acknowledges that many open educational resources are not created with accessibility in mind, which creates barriers to teaching and learning. PDXScholar is actively committed to increasing the accessibility and usability of the works we produce and/or host. We welcome feedback about accessibility issues our users encounter so that we can work to mitigate them. Please email us with your questions and comments at pdxscholar@pdx.edu.

Accessibility of <u>Communication Beginnings: An Introductory</u> <u>Listening and Speaking Text for English Language Learners</u>

A prior version of this document contained multiple accessibility issues. <u>Communication Beginnings: An Introductory Listening and</u> <u>Speaking Text for English Language Learners</u> now meets the criteria outlined below, which is a set of criteria adapted from BCCampus' <u>Checklist for Accessibility</u>, licensed under <u>CC BY 4.0</u>.

This book contains the following accessibility and usability features:

Multiple File Formats Available

• This book is available in multiple formats: an editable Word document, a PDF (with files for the whole book and individual Parts), and a webbook on the Pressbooks platform. Both the

Word and PDF versions are available for free download at Portland State University's institutional repository, <u>PDXScholar</u>.

- While the Word and PDF versions of this book were created and remediated for more optimal classroom use, the webbook version primarily exists for those interested in editing, building, and/or remixing the material using Pressbooks.
- This book links out to multimedia resources not created by PSU, which may not have been created with accessibility in mind. Transcripts and closed captions are forthcoming for the three PSU-created videos that appear in the book, available via PSU Media Space.

If you have trouble accessing this material, please contact us at <u>pdxscholar@pdx.edu</u>.

This accessibility statement has been adopted and adapted from Accessibility Statement and Appendix A: Checklist for Accessibility found in Accessibility Toolkit – 2nd Edition by BCcampus, and is licensed under a Creative Commons Attribution 4.0 International License.

LEARNING ENGLISH AT A UNIVERSITY

In this chapter, you will learn about:

- Tips and strategies for learning English in a university setting
- Tips and strategies for improving listening and speaking skills in English
- How to identify syllables in English words



Marathon, by Gwyndafh, CCO

Learning a language is like running in a race. There is a lot of warm-up and a lot of practice before you can do well. However, if you try hard, you can win.

Discussion Questions

- Read the sentences above. How is learning a language similar to running a race? What are some similarities between the two activities? What are some differences?
- 2. When a person runs a race, they need to warm up their muscles before they start. Is learning a new language similar? How can you warm up before speaking in a second language

Learning English at a University

Maybe you have studied at a university before, but learning a new language is a special goal that needs a special set of tools in order to succeed.

This chapter will discuss three sets of learning tips to help you get on a great start to learning English.

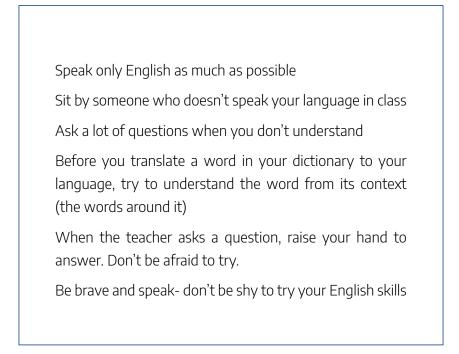
- General learning tips for university classes
- Tips for improving speaking and listening skills
- Tips for learning vocabulary in a second language

General Learning Tips for English Learners

Follow the learning tips below to improve your language learning.

Remember that learning must happen in the class with your teacher and classmates but also outside of class in your own time. Use English as much as possible.

In-class



Outside of class

Use conversation partners and tutors Use resources available to you at your school Visit your teacher's office hours for questions and practice Go to parties and events on campus with English speakers Go to community events where English is spoken Listen to the news, radio, and TV in English Review old vocabulary words and listen again to practice audio quizzes

Discussion Questions:

- 1. How many of the learning strategies listed do you already use?
- 2. What are 2 or 3 new strategies from the lists that you can try this week?
- 3. Do you use any other learning strategies that are different from the ones discussed here?

Tips for Improving Speaking and Listening Skills

Improving your speaking and listening skills in English requires a lot

5 | CHAPTER 1 LEARNING ENGLISH AT A UNIVERSITY

of time and effort. However, with knowledge and use of some learning strategies, your English abilities will grow quickly.

Speaking and listening are skills that are closely connected. Improving one of them will help you improve the other. Remember this as you study English. Also, remember that improving your reading, grammar and writing skills in English will also help you improve your speaking and listening. Try to use and practice all part of the English language together.

Speaking

- Speak in English as often as possible, not only in class
- Find good English speakers to practice with
- Use grammar rules in your speaking
- Listen to pronunciation of words then repeat
- Practice using correct stress, intonation and rhythm of English
- Spend at least 30-60 minutes every day of the week speaking in English.

Listening

- Listen in English as often as possible, not only in class
- Listen to activities that you can read at the same time
- Listen to something 3 or 4 times
- Listen and write what you hear
- Listen actively: write down what you understand and what you don't
- Spend at least 30-60 minutes every day of the week listening to English

CHAPTER 1 LEARNING ENGLISH AT A UNIVERSITY | 6

Listening Practice

Part 1:

After reading about learning strategies on the pages before, listen to the story below about Kaori, a Japanese student who has moved to the United States to study English.

As you listen, try to hear the answers to the questions below. Take some notes by the questions. After you listen,



young female walking

discuss your answers to the questions with your partner.

Chapter 1 Activity 1

Discussion Questions:

- 1. Why does Kaori feel shy to speak in her English class?
- 2. Why isn't Kaori's English improving?
- 3. What can she do to change her feelings?
- 4. Do you understand how Kaori feels? Why or why not?

Part 2:

Now listen to another story about Kaori. Has she changed anything about her learning habits? Is she feeling more successful? Listen and answer the questions below.

Chapter 1 Activity 2

Discussion Questions:

- 1. What are 2 of the changes Kaori made at school?
- 2. Why does she feel better now?
- 3. What is the main idea of these two stories?

Learning Tips for Vocabulary Words

In order to successfully learn vocabulary, you will need to understand and use the new word a lot. Using the same strategy each time you learn a new word will help you remember new vocabulary. Follow the steps below while you are learning English and your vocabulary will increase quickly.

- Look at the spelling of the word and listen carefully to how it is pronounced.
- Using an English dictionary, find the meaning of

the new word and the part of speech. Is it a noun? Is it a verb?

- Study how the word is used in context (inside of a sentence or paragraph).
- Quiz yourself on the word. Use flashcards often. Can you remember the word's meaning and how it is spelled? Can you easily use it in a sentence?
- Review and recycle the new word until you can easily remember it.
- Apply these steps to the chapter one vocabulary words on the next page.

Chapter 1 Vocabulary

important (adj.) information (n.) opinion (n.) discuss (v.) response (n.)

apply (v.) knowledge (n.) strategy (n.) environment (n.) success (n.)

Part 1:

Directions: Use your dictionary to find the meaning for the vocabulary words in the box. Then write the words from the box next to their definitions below.

- A plan of steps for achieving something
- To talk about an idea or subject with someone
- The people and things that are around you in life
- Something that is said or written as a reply
- To make a request for something such as a job
- Facts or details that tell you about something
- Your idea or belief about a subject
- When you achieve what you want
- Information, skills, and understanding that you have gotten through learning or experience

Part 2:

Directions: Read the questions below. Find and underline each vocabulary word in the questions. Then ask your partner the questions.

- What kind of environment is good for studying?
- What information did you learn in class yesterday?
- Do you like to discuss your opinions in class?
- What do you need to do to be a successful student?

Listening tip: Syllables

When you listen to a word in English, you can hear different parts of the word. These parts are called 'syllables.

For example:

the word paper has two parts: pa – per

the word beautiful has three parts: beau- ti- ful

the word love only has one part: love

Knowing how many syllables a word has will help you be able to pronounce the word correctly. It will also help you be able to spell the word.

How do you find the syllables in a word?

A dictionary will mark the syllables in a word like this: pa – per Study the spelling of the word- Every syllable needs at least 1 vowel pa- per.

Put your hand under your chin and say the word. Each time your chin touches your hand counts as one syllable.

Listen carefully to each sound you can hear in the word.

Practice hearing syllables below with the chapter 1 vocabulary words:

Directions: Listen to the pronunciation of the vocabulary words. Write the vocabulary word then listen again and write the number of syllables that you hear in each word. The first word has been done for you. Mark the syllables on each of the words.

Chapter 1 Vocabulary

Im-por-tant (3)

Using Vocabulary in Context

Part A Directions

Read the paragraph and try to complete the missing words with the chapter 1 vocabulary words. You many need to make a word plural.

On the first day of English class, there is a lot of ______ that you will talk about and ______ with your teacher and classmates. It is very ______ that you pay attention, so you don't miss anything. Your teacher will ask you questions and will wait for your ______. In American classrooms, the ______ is interactive, which means the teacher and the students talk to each other a lot. Also, it is common for the students to talk in groups or pairs a lot and share ideas or ______ about something. On the first day, your teacher might share a new learning or tip that will help increase your ______ in the class. Before too long, you will have a lot of ______ in your brain, and you will improve your English in no time. You might even use your new English skills to ______ for a student job or a place on a university team! Good luck!

Part B Directions



Listen below and check your answers in the paragraph above.

Chapter 1 Activity 3

Part C Directions

Practice reading the paragraph with a partner. Take turns reading the paragraph out loud and practicing correct pronunciation of the vocabulary words.

Find someone who....

Directions: You must find a classmate who says "yes" to the points below.

First, think of how to find the information using a question.

Then, ask your classmates the questions and write their names if they say "yes".

If they say "no", ask a different classmate.

13 | CHAPTER 1 LEARNING ENGLISH AT A UNIVERSITY

Try to find a different name for each question.

Example

wants to study English for two years. Naif

Q: Do you want to study English for two years? A: Yes, I do. likes to learn new information

- likes to learn new information
- wants to apply for a job in the United States
- likes to discuss interesting news topics
- has strong opinions
- thinks learning English is an important skill
- wants to speak English at a future job
- likes to speak with Americans on the weekends
- enjoys movies and TV shows in English
- has a good strategy for learning English
- likes the environment of a university

Discussion Activity: Choosing a University

Directions: You and your best friend have just finished high school and want to choose a university to attend together. You have narrowed it to two choices, but you can't decide which one you want to go to. Both schools have accepted you. Which one will you choose? You must agree with your friend.

University A

- Next to many restaurants and shops
- In the middle of a big city
- 25,000 students
- Loud and noisy
- Close to public transportation
- \$25,000.00 per year tuition

University B

- In a small community
- 500 students
- Quiet neighborhood
- No public transportation
- Not close to restaurants or shopping
- \$35,000.00 per year tuition



Sumner School, by TPSDave, CCO

Which university will you choose to attend?



Samford Hall, by TPSDave, CCO

15 | CHAPTER 1 LEARNING ENGLISH AT A UNIVERSITY

What are three reasons why you will choose the university and not the other?

1.	
2.	
3.	

Chapter 1 Review

Learning English isn't easy, but you can improve quickly if you try hard!

- Remember and use the learning tips in this chapter.
- Apply the strategies discussed in this chapter to your vocabulary learning.
- Notice the number of syllables in words.
- Use English as often as you can outside of the classroom!

Extra Listening Practice

- Should College be Free?
- <u>Studying Habits</u>

INTRODUCTIONS AND GREETINGS

In this chapter, you will learn how to:

- Describe yourself and other people
- Learn how to use follow-up questions and phrases in a conversation



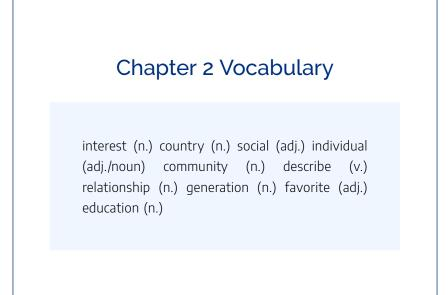
Harmony Day – DIAC images, CC BY 2.0

Discussion Questions

1. Look at the photo of Harmony Day, a holiday in Australia. What do you think the holiday is about?

17 | CHAPTER 2 INTRODUCTIONS AND GREETINGS

2. How do the people in the photo know each other? What are they doing?



Part 1 Directions

Use your dictionary to find the meaning for the vocabulary words in the box above. Then write the words from the box next to their definitions below.

1. Something that you enjoy doing or learning about

2. The process of teaching and learning		
3.	– To say what something looks or feels like	
4.	An area of land controlled by a government	
5.	The way people are connected to one another, such as a family	
6.	A group of people who are about the same age	
7.	Someone who enjoys being with other people	
8.	A person or thing that is liked more than others	
9.	A group of people who live in the same area	
10.	One person or part of a larger group	
	_	


Part 2 Directions

Read the questions below. Find and underline each vocabulary word in the questions. Then ask your partner the questions.

- 1. Are you a social person? Do you prefer to spend time individually?
- 2. What is your favorite thing about your community in your country?
- 3. How is your generation different from your parents' generation?

Part 3 Directions

Listen to the pronunciation of the vocabulary words. Write the vocabulary word then listen again and write the number of syllables that you hear in each word. The first word has been done for you. Mark the syllables on each of the words.



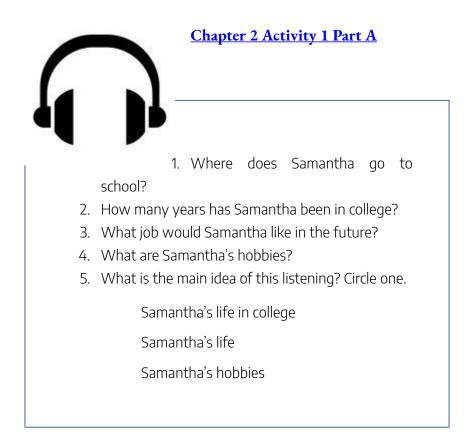
CHAPTER 2 INTRODUCTIONS AND GREETINGS | 20

8.	
9.	
10.	

Listening for Details and Main Ideas

Part A Directions

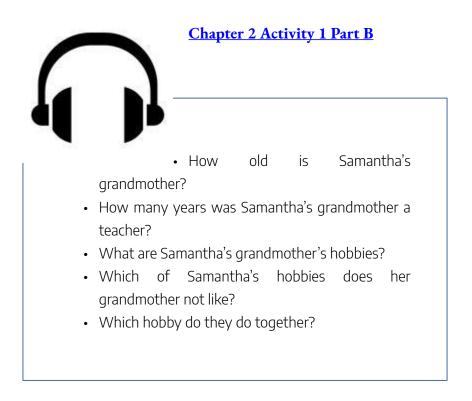
Listen to the person introduce herself and describe her interests. Then answer the questions below.



Samantha's family

Part B Directions

Now listen to Samantha talk about her grandmother. After you listen, answer the questions below.



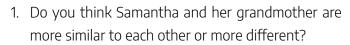
Part C Directions

Using the information that you heard about Samantha and her grandmother, complete the chart below

	Samantha	Her Grandmother
Age		
Hobbies		
Dislikes		

Part D Directions

Discuss the questions below with your partner or in a small group.



- 2. Why do you think different generations have different hobbies?
- 3. What hobbies are popular for people in your generation?
- 4. What hobbies were popular in your grandparents' generation?

Grammar Tip: Subject Pronouns and Possessive Adjectives

Subject Pronouns /Possessive Adjectives

I —My You—Your She —Her He—His It—Its We—Our They—Their

Subject pronouns are used when you are talking about the person as the subject of the sentence. They are often followed by a verb.

Examples: I am a student. She is a teacher. They like to travel.

Possessive adjectives are used when you are talking about something that belongs to a person or place. They are often followed by a noun.

Examples: My car is red. Their bus is late. Our classroom is big.

Practice:

Answer the questions below using complete sentences. Then underline the subject pronouns in your answers and circle the possessive adjectives.



Grammar Tip: 3rd person "s"

In English, when you talk about another person or thing, the verb always has an "s" added to it.

> Subject/ **Verb** /Object I **like** pizza.

25 | CHAPTER 2 INTRODUCTIONS AND GREETINGS

You **like** pizza. He, She, It, **likes** pizza. We **like** pizza. They **like** pizza.

The 3rd person "s" is always used when talking about another person in the present tense.

Do not use the 3rd person "s":

- for negative sentences
- to talk about the past or future

Examples:

Third person "s": She *likes* pizza.

Negative: She *doesn't like* pizza.

Third person "s": He *speaks* English.

Past tense: He *didn't speak* English.

Future tense: He *will speak* English.

Practice 1



Chapter 2 Listening to verbs

Listen to the statements. Circle the form of the verb that you hear.

- a) like b) likes
- a) play b) plays
- a) take b) takes
- a) eat b) eats
- a) read b) reads
- a) ride b) rides
- a) speak b) speaks

Practice 2

Ask your partner the 5 questions and write their complete answers below. Use the correct form of the third person pronoun or possessive adjective and the 3rd person form of the verb. What is your name? Where are you from? What language do you speak? What is your hobby? What is your favorite food?

Homework Survey

Practice your English outside of the classroom. Find 5 Americans or strong users of English and ask them questions below. Write their complete answers. Use correct grammar in your answers.

Remember to first introduce yourself and to thank the person when you are finished.

"Hello, I'm an English student. My name is..." "Do you have a minute to help me with my homework?" "Thank you very much. It's nice to meet you." What is your name?

Where are you from?

What is your job?

Can you suggest a good restaurant?

What is your name?

Where are you from?

What is your job?

Can you suggest a good restaurant?

What is your name?

Where are you from?

What is your job?

Can you suggest a good restaurant?

29 | CHAPTER 2 INTRODUCTIONS AND GREETINGS

What is your name?

Where are you from?

What is your job?

Can you suggest a good restaurant?

What is your name?

Where are you from?

What is your job?

Can you suggest a good restaurant?

Listening to a Conversation

Directions: Listen to Abdullah and Amy talk about the activities that they like to do. Fill in the blanks in the conversation below with the vocabulary words that you hear. After you listen, practice reading the conversation with a partner.

CHAPTER 2 INTRODUCTIONS AND GREETINGS | 30

Chapter 2 Activity 2



Abdullah: Hey Amy, how are you?

Amy: Hi Abdullah, I'm good. How

are you?

Abdullah: I'm good. I'm working on a project for my class.

Amy: Oh, really? What is it about?

Abdullah: I have to ______for a presentation.

Abdullah: Well, I'm a really _____ person, so

I like to hang out with friends and do things in my _____ _____. What about you?

Amy: Me too! I'm also a social person, but I like to do individual activities as well.

Abdullah: Tell me more. Like what?

Amy: For example, I really enjoy reading. Do you?

Abdullah: Yes, I do. But, I believe this hobby was more popular in previous ______ in my country.

Amy: Really?

Abdullah: Yes, today people my age like to use social media and the internet.

Amy: Cool. I understand. I think it's the same in my _____

Abdullah: Cool. I think it's that way in many now. Well, I

have to go now. See you around!

Amy: OK. Nice talking to you. Good luck on your project!

Speaking tip: Follow up Questions and Phrases

When you are talking with someone in English, there are many ways to keep a conversation going. One way is to use follow-up questions.

After you answer a question, return the question with these phrases:

What about you?

How about you?

Why? Really?

Interesting. Tell me more.

CHAPTER 2 INTRODUCTIONS AND GREETINGS | 32



Friends free photo from Pixabay

Go back to the conversation on the page before between Amy and Abdullah and listen to how the speakers use the follow-up questions and phrases.

Practicing Conversations

Now practice writing a conversation of your own. Work with your partner to write a conversation. Introduce yourselves and talk about your hobbies and interests. Use follow-up questions and statements and include 5 of the Chapter 2 vocabulary words in your conversation.

А. В. А. В.

33 | CHAPTER 2 INTRODUCTIONS AND GREETINGS

А.			
В.			
A.			
В.			
A.			
В.			
A.			

Chapter 2 Review

In this chapter, you learned:

- Grammar tips for talking about other people
- Some follow-up questions to use in conversations

Extra Listening Practice

How would you describe yourself? What is your best quality? What is your name? Where are you from?

Diana discusses her new hobby and shares her skill level. Naomi, a middle school student from Wales, talks about her free time activities.



Brainstorming, by RawPixel, CCO

TALKING ABOUT TRAVEL AND EXPERIENCES

In this chapter, you will learn about:

- Wh and Yes/ No question formation
- Intonation in English
- Opening, closing and extending basic conversations



Road, by Esudroff, CCO

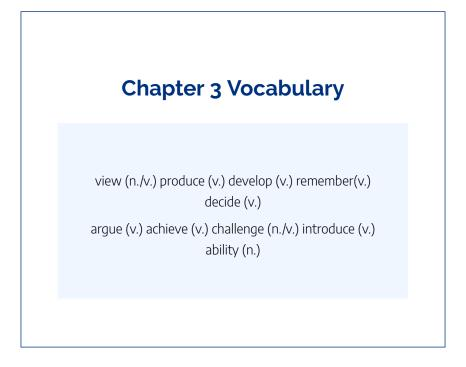
TALKING ABOUT TRAVEL AND EXPERIENCES | 36

"The world is a book, and those who do not travel read only a page"

- Saint Augustine

Discussion Questions

- Read the quotation above. What does it mean?
- Do you like to travel? Why or why not?



Part 1:

Use your dictionary to find the meaning for the vocabulary

37 | TALKING ABOUT TRAVEL AND EXPERIENCES

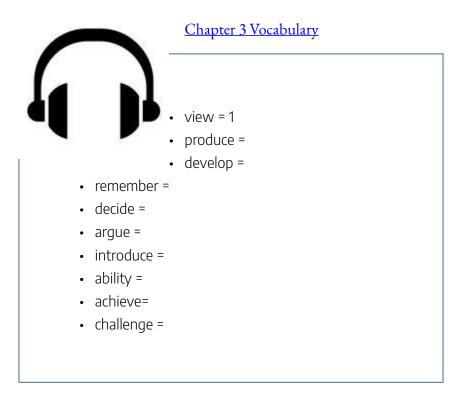
words in the box above. Then write the words from the box next to their definitions below.

Ai	n opinion or way of thinking about something:
Тс	get or reach something by working hard:
— To	 o make someone or something known by name:
Tł	ne power or skill to do something:
Тс	cause something to grow or become bigger:
_	
Тс	make a choice about something:
Тс	b keep an idea or image in your mind:
A	difficult problem:
Тс	give reasons for or against something:
-	
Тс	o make or create something:

Part 2: Syllables

Listen to the pronunciation of the vocabulary words. Write the

number of syllables that you hear in each word. The first word has been done for you.



Activity 2 Part 1

Read the conversation and complete the missing words with the chapter 3 vocabulary words below. You will not use three of the words.



achieve challenge introduce ability

Sam: Hey Tina! I haven't seen you all year! How was your trip to Brazil last year?

Tina: Hey Sam! I know! It's been a long time since I've seen you. My trip was great. I had a few _____

_ that were kind of difficult, but it was a good trip overall.

Sam: How did you ______ to visit Brazil? Had you traveled there before?

Tina: No, I hadn't, but my friend ______me to some Brazilian people and they were very nice, so I bought a ticket and went.

Sam: Cool! Do you ______ any interesting things that you did while you were there?

Tina: Well, my friend that I went with actually ______ ____ short travel films, so he made a movie about our trip. It shows all the places we went. I'll give you the website, so you can watch it.

Sam: Wow! That sounds great! It's not easy to travel with a friend. Did you ______ or fight with each other?

Tina: No, not really. We got along great, and we had so much fun.

Sam: That's great to hear. Would you return in the future?

Tina: Yes, definitely! If I have the _____, I will return in the future.

Sam: Cool. Well, it's great to see you!

Tina: You too! See you around!

Sam: You too! Bye!

Activity 2 Part 2



Listen and check your answers then practice reading the conversation with a partner.

Chapter 3 Activity 2

Grammar Point: Questions in English

There are two types of questions in English: Yes/ No questions and WH questions.

Yes/No questions

Begin with these verbs: Do/ Does — Is / Are

They are answered with a "Yes" or a "No".

The be verb (is/are) is used to start questions when a *noun or adjective* follows the subject.

Question: Is Ms. Brown a teacher? (noun)

Answer: Yes, she is.

Question: Are the students happy? (adjective)

Answer: No, they aren't.

The verbs 'do' or 'does' are used to start questions when a *verb* follows the subject.

Question: Does she work here? (verb)

Answer: No, she doesn't.

Question: Do they speak English? (verb)

Answer: Yes, they do.

WH questions

Follow the same grammar rules, but they begin with the question words:

Who, What, When, Where, How, Why

WH questions have longer answers, not just "yes" or "no"

Where does she live?

She lives downtown.

When is your class?

I have class on Monday and Wednesday.

Practice:

Look at the answers below. Write a question that matches the answer. Think carefully about the grammar in the answer.

Question =? Answer: No, they are from Canada. Question =? Answer: She works at a bank. Question =? Answer: My birthday is June 22nd. Question =? Answer: Yes, I'm a student here.

Discussion Activity

You and your best friend are taking a vacation for spring break. You are deciding between two kinds of vacations. First, ask your partner the WH questions below, so you understand what kind of vacation they like.

- What kind of weather do you like?
- Do you want to exercise or relax on vacation?
- Do long flights annoy you?
- What is your budget (how much money can you spend)?
- How long do you want to go for?

Now, study the information below about the two vacations. Together, with your partner, choose one vacation. You must agree with your partner on the same vacation.

Which vacation will you choose? Why?

Vacation #1: Ski Vacation in Canada

- 2-hour flight from Portland
- Cold, snowy weather
- Hotel includes hot tub and swimming pool
- English language is spoken
- Breakfast and dinner included
- Opportunities to ski and snowboard
- \$3,000.00 for 6 days

Vacation #2: Beach vacation in the Maldives

- 18-hour flight from Portland
- Hot, sunny weather
- Hotel is right on the beach
- Some English is spoken
- No meals included
- Opportunities to swim and dive
- \$3,500.00 for 5 days

Speaking Tip: Intonation

In the English language, the sound of a person's voice goes up

or down when they say the last word of a question or sentence. This difference in sound is called "intonation".

Listen to the different sounds of the speaker's voice here

- WH questions = falling intonation (voice goes down)
- Yes/No questions = rising intonation (up)
- Statements = falling intonation (down)
- Exclamations (excited speech!) = rising then falling intonation (up then down)

Practicing Intonation

Practice Activity 1

Directions: Listen to the questions and circle the type of intonation you hear.



- Up Down
- Up Down
- Up Down

- Up Down
- Up Down
- Up Down

Practice Activity 2

Directions: Using the intonation examples on the previous page, decide if the questions and statements below have rising or falling intonation. Draw an up or down arrow next to each number. The first one has been done for you.

- Do you like to travel? /
- I travel as often as I can.
- What is your favorite country?
- Are you from Japan?
- I love to travel!

Practice Activity 3

Directions: Ask your partner the questions below. Practice using correct intonation.

Partner A

- Where are you from?
- When was your last vacation?
- Do you like to travel on trains?

Partner B-

47 | TALKING ABOUT TRAVEL AND EXPERIENCES

- What is your name?
- Have you been to New York City?
- Where is your favorite place to travel in the world?

Speaking Tip: Conversation Continuers

These words are used to show interest or understanding in a conversation and to make conversations last longer. Study them and include them in your English conversation.

To show interest

- Really?
- Tell me more.
- Why?
- Hmmmm
- That's interesting.

To show concern

- Oh, that's too bad.
- I'm sorry to hear that.
- Really?
- What happened?

To show excitement

- Cool!
- Awesome!
- That's great!
- Wow!

To follow up

- What about you?
- Tell me about you.
- Enough about me.
- Let's talk about you.

Directions: Using the words and phrases from above, work with a partner to complete the conversation below. Then practice reading the conversation using correct intonation.

A: Hey! Ho	ow are you?
B: I'm not	that good.
A:	?
B: Well, I r tomorrow	nissed my flight. Now I have to pay extra to fly
A:	
B: Yeah	?
A: Well, I'r	n actually great! I feel so happy today!

B:	?
A: I just g	jot married this weekend.
B:	!
	w! I'm so happy. But, I'm also feeling worried of my busy schedule.
B:	·
5	ing on a vacation next week, but I have so much do before then.
B:	
A: Well, g	good luck with your flight tomorrow!
B: Thank	s! It was nice to see you!
A: You to	o! See you later!

Speaking Fluency Practice

Ask the questions below to your classmates. Use the conversation phrases on the page before to keep the conversation going back and forth.

- Do you like to travel?
- What is your favorite place you have traveled to?
- Do you like to travel alone or with people?
- When was your last trip?

- Do you like to fly on airplanes?
- Is it expensive to travel around your country?
- Do you like to achieve something when you travel or just relax?
- How do you decide where to go when you travel? Do you plan in advance?
- What do you remember about your best travel experience?
- When will you go on your next trip?



Hiking, by Maxmann

Homework survey

Directions: Ask five Americans or good speakers of English about their travel experiences. Listen and write their answers below.

Person 1

- Do you like to travel?
- Where is your favorite place to travel?
- How often do you travel?
- How many countries have you travelled to?
- Where should I travel in the U.S.?

Person 2

- Do you like to travel?
- Where is your favorite place to travel?
- How often do you travel?
- How many countries have you travelled to?
- Where should I travel in the U.S.?

Person 3

- Do you like to travel?
- Where is your favorite place to travel?
- How often do you travel?
- How many countries have you travelled to?
- Where should I travel in the U.S.?

Person 4

- Do you like to travel?
- Where is your favorite place to travel?
- How often do you travel?

- How many countries have you travelled to?
- Where should I travel in the U.S.?

Person 5

- Do you like to travel?
- Where is your favorite place to travel?
- How often do you travel?
- How many countries have you travelled to?
- Where should I travel in the U.S.

Chapter 3 Review

- In this chapter, you learned about:
- How to make WH and Yes/No questions in English
- How intonation sounds in questions and statements in English
- Useful phrases for continuing conversations

Extra Listening Practice

• Keren compares ways to travel, such as travelling

alone or with a friend.

- <u>Greg gives travel tips on how not to get lost in a</u> <u>new location.</u>
- David talks about the many places he has visited around the world.

DISCUSSING FOOD

In this chapter, you will learn about:

- Understanding Conversational English
- Describing food in English
- Using contracted speech in English

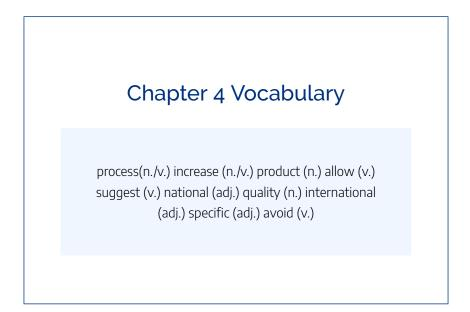


"Tell me what you eat, and I will tell you who you are." – Jean Anthelme Brillat-Savarin

Discussion Questions:

Read the quotation above. What does this quotation mean?

- Do you agree with this statement?
- What are your favorite foods? What do these foods say about you as a person?




Part 1:

Directions: Use your dictionary to find the meaning for the vocabulary words in the box. Then write the words from the box next to their definitions below.



Part 2: Syllables

Directions: Listen to the pronunciation of the vocabulary words. Write the number of syllables that you hear in each word. The first word has been done for you.



Chapter 4 Vocabulary

process2increase.....product..... allow suggest..... national..... specific..... avoid..... quality..... international.....

Activity 2 Part 1

Directions: Read the paragraph and fill in the missing words with the chapter 4 vocabulary words. Some words might be used more than one time. You may need to change the form of the words. You will not use one of the words.

process increase product allow suggest national quality

international specific avoid

It's important to know where food comes from. Do you know where yours comes from? In the United States, a lot of food goes through a long ______ before it arrives in the grocery store. Some like milk are produced ______, meaning in the United States. However, some products are

_____and are imported from other countries. Let's look at some examples. Most beef in the United States is produced nationally. For this reason, the ______of beef is good in the United States. It is fresh. However, some fruits, like mangos or coconuts are not grown in the U.S. They are shipped to the U.S. from other countries. Some people _____eating foods that are not local. is a good idea. but sometimes. this It _____the price of some foods. Some shoppers ______themselves to buy international______ once in a while. but not often. Other shoppers don't care and buy whatever is the cheapest. In the U.S., you can find almost any product. Next time, think about where something came from when you buy it! Look for the sticker on the label.

Activity 2 Part 2

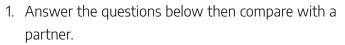


Listen and check your answers to the exercise on the page before. Then listen again and answer the questions below. Discuss with a partner.

Part A: Listening for details

- 1. What kind of food does the speaker say is produced in the U.S.?
- 2. What are the two examples of foods that are imported from other countries?
- 3. Why do some people avoid buying products from outside of the U.S.?

Part B: Discussion



- 2. What are three foods produced locally in your country?
- 3. What are some common foods that your country imports from other countries?
- 4. What is your favorite food from another country?

Speaking Activity: Food Habits and Likes

Directions: Find a classmate who has says "yes" to the questions below. If they say "yes", write their name. If they say "no", ask a different classmate.

Question:

Classmate's name who says "yes"

- 1. Do you like green tea?
- 2. Do you cook really well?
- 3. Do you love American food?
- 4. Do you like sushi?
- 5. Do you like falafel?
- 6. Do you know a lot of restaurants in Portland?
- 7. Do you like vegetables?
- 8. Do you like to drink milk?
- 9. Do you like pineapple on your pizza?
- 10. Do you like salad?
- 11. Do you drink more than 8 glasses of water per day?
- 12. Can you make delicious pasta?
- 13. Do you like chocolate?
- 14. Are you on a diet?
- 15. Do you drink coffee every day?

Homework Survey: Eating Out

Directions: Ask 5 Americans or strong users of English the questions below. Listen and write their answers.

Use conversation strategies to ask follow up questions and show interest.

And remember to thank the people after you interview them.



- What is one of your favorite local restaurants?
- What kind of food do they have?
- What do you usually order?
- How often do you eat at restaurants?
- What is one of your favorite local restaurants?
- What kind of food do they have?
- What do you usually order?
- How often do you eat at restaurants?

Adjectives Used to Describe Food

Watch <u>this presentation</u> and study the vocabulary below to learn about describing food.

It is described

It tastes / smells / looks / feels vocabulary word

Taste or flavor

- Good/Delicious
- Sweet /Salty
- Sour/Spicy

63 | DISCUSSING FOOD

- Stale/Fresh
- Fishy/Fruity

Look

- Fresh/Delicious
- Tasty/Bad

Smell

- Good/Amazing
- Strong/ Bad

Texture or feel

- Hot/Cold
- Crunchy/Smooth
- Chewy/Crispy
- Fried/Creamy



India, by Travel Advisor, CCO

- How do you think the food in this picture smells? How does it taste? How does it look?
- 2. Have you eaten food like this before? Where does it come from?

Listening Homework Practice Quizzes

Directions: Click on the links below to listen to the audio files about food. Listen two or three times until you understand most of the speaking. Then answer the questions on the forms.

Foods in the United States

<u>Italian food</u>

Comfort food

Practicing Fluency: Talking about food

Directions: Talk about the questions below with your classmates. Keep the conversation going with continuing questions and phrases like "Why" or "Tell me more".

1. Who buys the groceries in your family?

2. How often do you skip breakfast?

3. Do you avoid eating foods with a lot of calories?

4. What is your favorite fruit to eat?

5. What kind of products do you always buy for your kitchen?

6. Do you prefer coffee or tea in the morning?

7. What is the most famous national food in your country?

8. Can you suggest a good restaurant?

9. Do you think the quality of food is good in America?

10. Do you like to try new international foods?

11. What is your favorite kind of desert?

12. Is it OK to gain weight in your culture?

13. How can you increase the number of fruits and vegetables that you eat?

14. Do you like a specific food for breakfast?

15. What was the last food you cooked for yourself

Speaking and Listening Tip: Reduced speech

Reduced speech is used when people are talking quickly or informally. Study and listen to the examples below then practice reading the conversation at the bottom.



Some common examples of reduced

speech

Unreduced language/Reduced Speech

- Can you= Kanya
- Give me = Gimme
- I have to = I hafta
- I've got to = I gotta
- Could you = Couldja
- A lot of = A lotta
- Are you = Arya
- Going to = Gonna
- Want to = Wanna
- How about you? = How bouchu?
- Do you want to? = D'ya wanna?
- See you soon! = Seeya soon!

Unreduced speech:

A: Hey! Want to go to a restaurant later?

B: No, I can't! I'm going to go to the party. Are you going to go?

A: Yes, but I have to pick up a lot of snacks on the way.

B: No problem. Do you want to stop by the mall too? I've got to buy a birthday present. How about you?

A: Perfect! I want to buy one too. Could you call me when you're close to my house?

B: Sure! See you soon!

Reduced speech:

A: Hey! Wanna go to a restaurant later?

B: No, I can't! I'm gonna go to the party? Arya gonna go?

A: Yes, but I have to pick up a lotta snacks on the way.

B: No problem. D'ya wanna stop by the mall too? I've gotta buy a birthday present. How bouchu?

A: Perfect! I wanna buy one too. Couldja call me when you're close to my house?

B: Sure! See ya soon!

Grammar Tip: Contractions

Contractions are two words joined together by an apostrophe ('). They are used in casual or informal speaking and writing.

Some common examples of contradictions

- I am = I'm
- He is = He's
- She is = She's
- We are = we're
- I have = I've
- You have=You've
- We have = we've
- Will not = won't
- Should not = shouldn't
- Is not = isn't
- We're not = weren't
- Cannot = Can't
- Do not = don't
- I will = I'll



Practice: Listening for

contractions

Directions: Listen to the conversations. Write in the missing contractions that you hear.

_		
Convers	sation 1	
Do you know h	ow to make lasagna?	
No, I		
Can you teach	me?	
No, I	I knov	v how either.
Convers	ation 2	
Hi, is Bob home	2?	
No, he _		
OK. Is Sheila?		
No, she _		
Convers	ation 3	
Неу,	going to the cafe. Wa	nt to come?
No, I	go	t some things to
do.		
Ok. We	be there long	call
you later.		
Ok!		

Discussion Activity: What will you buy?

You are grocery shopping with your family. Your shopping list is written below.

However, you only have \$50.00 to spend! What will you buy? What will you have to cross off your list?

Directions:

With your group, calculate how much it will cost to buy everything on your list.

Write that number _____.

Next, talk with your group to cross items off your list, so that you will spend \$50.00 or less.

Cross off the items you will not buy.

Write your final total for your grocery trip here: \$_____

- 2 bags of chips at \$3.00 each
- 2 quarts of milk at \$ 4.00 each
- 2 loaves of bread at \$3.50 each
- 1 bag of carrots at \$3.00
- 1 bag of 6 apples at \$4.00
- 1 pound of cheese at \$6.00 per pound
- 3 lemons at \$. 99
- 3 onions at \$1.00 each

71 | DISCUSSING FOOD

- 2 pounds of chicken at \$3. 50 per pound
- 1 carton of eggs at \$3.00
- 1 pound of rice at \$4.00 per pound
- 1 pound of bananas at \$2.00 per pound
- 1 quart of ice cream at \$4.00
- 1 pound of fish at \$13.00 per pound

Restaurant Review Field Trip

With your group, choose a Portland restaurant to go to that you have not visited. It must be a local restaurant, not a chain restaurant or a fast food restaurant.

Go to the restaurant and eat a meal. Be polite and remember to pay a tip at the end (15-20% of the total bill is common in the U.S.).

While you are there, take a photo of the food you order. Answer the questions below after you are finished eating.

What is the name of the restaurant you visited? What kind of food do they have? What did you order? How did the food taste? Describe it using adjectives. How many stars would you give the food? 12345 How was the service? Describe it using adjectives. How much did your meal cost? Would you recommend this restaurant to a friend? Why?

Chapter 4 Review

In this chapter, you learned

- How to describe food using adjectives
- How to say and hear common reduced speech in English
- How to say and write contractions

Extra Listening Practice

- Mari talks about foods that she really loves to eat.
- Diana talks about food she loves and what she likes to put on it.
- Listen to how healthy these six people are when it comes to eating.
- Raphael talks about what he eats with his busy schedule.
- Katie and Gilda talk about the different foods that

73 | DISCUSSING FOOD

they hate.

DESCRIBING PLACES AROUND TOWN

In this chapter you will learn about:

- Describing places and listening to directions
- Using numbers for addresses
- Listening to past tense regular verb endings



Copenhagen, Denmark by Tpsdave, CCO

75 | DESCRIBING PLACES AROUND TOWN

Discussion Questions:

- The picture above shows a European city, Copenhagen, Denmark. Have you visited Europe before?
- Do you think the city looks like a nice place to live? Why or why not?

Chapter 5 Vocabulary

public (adj./n.) business (n.) region (n.) population (n.) advantage (n.) modern (adj.) natural (adj.) traditional (adj.) purchase (n./v.) market (n.)

Part 1:

Directions: Use your dictionary to find the meaning for the vocabulary words in the box. Then write the words from the box next to their definitions below.

A company that makes or sells things for money
Something available to anyone, not private
A way of thinking or doing that has been done by people for a long time
To buy something with money
Something that is good; a benefit
Something related to a new style
Something from nature; not made by humans
A place to buy something
A part of a country that is separate or different
The number of people who live in a place
-

Part 2: Syllables



Listen to the vocabulary words¹. Write the words and the number of syllables that you hear in each word. The first word has been done for you.

1. Pu-blic (2)		
2.		
3.		
4.		
5.		
6.		
7.		
8.		
9.		
10.		

Activity 2:

Read the conversation and complete the missing words with the chapter 5 vocabulary words. You will not use two of the words.

public (adj./n.) business (n.) region (n.) population (n.) advantage (n.) modern (adj.) natural (adj.) traditional (adj.) purchase (n./v.) market (n.)

Amy: Hi Abdullah. What's new? I haven't seen you in a long time!

Abdullah: Hey, Amy! Actually, a lot has changed in my life recently. I graduated from my university, and now I'm looking for a new home.

Amy: Wow! Congratulations on finishing university. Where are you looking for a home?

Abdullah: Well, I'd like to stay in this ______ I really like this area.

Amy: Are you looking to rent or ______ a home?

Abdullah: Well, right now, I think I'd like to rent.

Amy: Cool. I actually know an available apartment.

Abdullah: Really? Tell me about it.

Amy: It's a _____ apartment and is located downtown by lots of _____. It has a lot of

windows with _____ light. It's also close to _____ ____ transportation.

Abdullah: That sounds great.

Amy: I agree. And because the ______ is not very high in the neighborhood, the apartments are more affordable.

Abdullah: Yes, this is a great ______.

Amy: If you like the way this apartment sounds, I can give you the number to call.

Abdullah: Great. I really appreciate that. Thank you so much, Amy!

Amy: You're welcome, Abdullah! See you around! Bye

Activity 2 Part 2

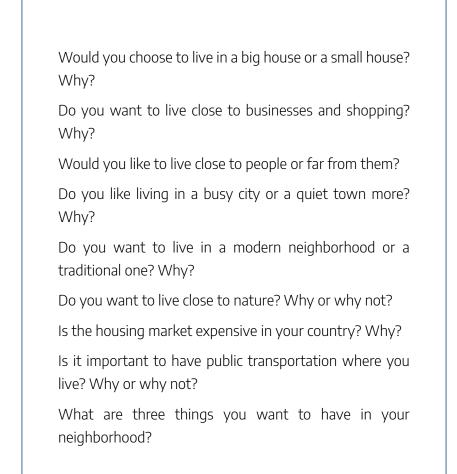


Now listen to the conversation

and check your answers. Then practice reading the conversation with a partner

Speaking Fluency Practice: Housing and Neighborhoods

Directions: Talk about the questions below with your classmates. Ask follow up questions like, "Why?" or "Really?" or use phrases like "tell me more" to make the conversation keep going.



Is it important to live close to your family? Why or why not



Residenti al home, by ArtisticOp erations,

Asking for and Giving Directions

There are many ways to ask for directions in English.

Ask for a specific place

• Excuse me, where is the bank?

The bank is in front of the hotel.

• Excuse me, do you know where the mall is?

The mall is across from the park.

The prepositions below are used to describe where places are in a city.

In front of – behind – up/down the street- on the corner – between
around the corner – to the right of / to the left of – across from
across the street from – Next to /Beside – at the end of the block

Ask for the address of a place

• Excuse me, can you tell me the address of the bank?

The bank is located at 1234 S.W. 12th St.

• Excuse me, could you give me the address of the hospital?

The hospital is located at 176 N. 23rd Ave.

Addresses in English often have shortened words

- Ave. = Avenue, St. = Street, Blvd.= Boulevard, Rd. = Road
- N. = North, S. = South, E. = East, W. = West

Addresses use both ordinal and cardinal numbers

- Ordinal = first, second, third
- Cardinal= one, two, three

Watch this <u>Video</u>, for specific information on how to say numbers in English: Ordinal and Cardinal numbers presentation

Speaking Practice Activity

Partner A: Ask your partner the questions and follow their answers on the map

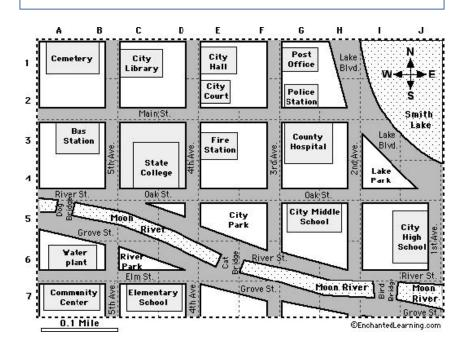
Example: A: Where is the park?

B: The park is between the post office and the bus station.

- 1. Where is the city library?
- 2. What is across from the fire station?
- 3. What is on the corner of 5th Ave. and Main St.?
- 4. What is next to the post office?
- 5. What is behind the River Park?
- 6. Where is the post office?

Partner B: Ask your partner the questions and follow their answers on the map.

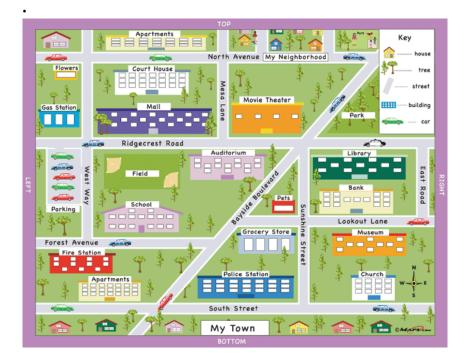
- 1. Where is the city park?
- 2. What is between the cemetery and the city hall?
- 3. What is on the corner of River St. and 1st Ave.?
- 4. Where is the County Hospital?
- 5. What is across from the elementary school?
- 6. What is on the corner of River Rd. and First Ave.?



Homework Listening: Directions on a map



Directions: <u>Listen as the person describes</u> <u>the location of places on the map</u>. Circle true or false



- 1. True or False
- 2. True or False
- 3. True or False
- 4. True or False
- 5. True or False
- 6. True or False
- 7. True or False
- 8. True or False
- 9. True or False
- 10. True or False
- 11. True or False
- 12. True or False
- 13. True or False
- 14. True or False
- 15. True or False

Listening Practice: Using a Map



Watch <u>this video</u> and answer the questions below using the <u>PSU Campus</u> <u>Map</u>.

- 1. What is the address for the University Center?
- 2. What is the address of the gym?
- 3. Where do they do their homework?
- 4. What is the address of the library?
- 5. What restaurant do they eat at?
- 6. How many blocks is the restaurant from the library?
- 7. What is the address of the person's house?

Adjectives for Describing Cities and Neighborhoods

Cities and towns come in all sizes. Some are big, and some are small. Each city or town has many neighborhoods, which are groups of houses or apartments where people know each other. The people in your neighborhood are called your neighbors.

There are many ways to describe cities and neighborhoods:

- Size: big, huge, large, tiny, small, medium
- Location: downtown, in a suburb (next to a city), in the city, out of the city, rural
- **Feel:** busy, loud, quiet, convenient, exciting, modern, traditional, green, crowded, safe, dangerous

Example:

What is your city like?

My city is small and rural. It is not a big city. It is quiet.

What is your neighborhood like?

My neighborhood is quiet and safe. It is not busy or dangerous.

Practice: Ask your partner about their hometown. Try to find three similarities and three differences between you and your partner's hometowns.

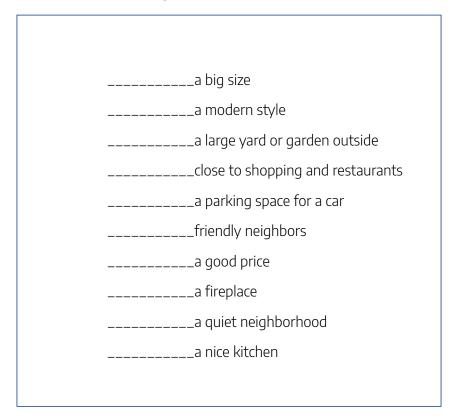
- 1. What is your hometown like?
- 2. What is your neighborhood like?
- 3. Is your city safe or dangerous?
- 4. Is your city crowded?
- 5. Is your neighborhood green?
- 6. Is your neighborhood busy?

Similarities Differences

Discussion Activity: Describing Houses

Part 1:

You are choosing a new house to buy. The list below has some qualities of houses. Put the list in order of importance for you. Write 1-10 next to each quality. Number 1 is the most important thing for you.



Part 2:

Imagine you are buying the house with your partner. Compare your lists and choose the most important 3 qualities. You must agree.



<u>Beachfront house, by Marcilinobobe, CC0</u>

Listening Practice: Listening for Details about Houses

Directions: Watch this <u>video about four houses that are for sale</u>:

Answer the questions below.

House #1

- 1. How far is the house from the city?
- 2. How many bedrooms does the house have?
- 3. What kind of animals can you have at the house?
- 4. How much does the house cost?

House #2

- 1. How many people live in the town?
- 2. How many bedrooms does the house have?
- 3. Does the house have a back yard?
- 4. How much does the house cost?

House #3

- 1. Where is the apartment?
- 2. How many bedrooms does the apartment have?
- 3. Where can you walk to from the apartment?
- 4. How much does the apartment cost?

House #4

- 1. How many bedrooms does the house have?
- 2. Does the home have a swimming pool?
- 3. How much does the house cost?

House #5

1. Where is the home?

- 2. How many bedrooms does the house have?
- 3. How much does the house cost?

Which home would you choose to buy? Why?

Grammar Tip: Regular Past Tense Verb Endings

In English, all regular verbs end with 'ed'

Some verbs change their spelling, but others do not.

There are three different ways to pronounce past tense regular verb endings:

wanted helped called

needed looked cleaned

Follow these rules:

93 | DESCRIBING PLACES AROUND TOWN

• If the base verb ends with the sound /t/ or /d/ = /id/

```
/id/
```

Paint = painted

• If the base verb ends with the sounds /p/, /f/, /x/, /sh/, /ch/ /k/ = /t/

```
/t/
```

Watch = watched

/t/

Wash = washed

• If the base verb ends with any other sound = /d/

/ d/

```
Play = played
```

The sounds of /t/ and /d/ are very similar, but the sound of /id/ is very different because it has an extra syllable added to the verb.

A native speaker of English will quickly notice if a verb that should have one syllable is pronounced with two.

For example:

DESCRIBING PLACES AROUND TOWN | 94

/id/

Paint = 1 syllable Painted = 2 syllables

/id/ /t/

Help = 1 syllable Helped = 1 syllable **Not** Helped = 2 syllables

Listening Practice: Past Tense Verb Endings



Part 1 Directions: Listen to the past tense verbs. Check the box that has the sound of the verb ending you hear.

95 | DESCRIBING PLACES AROUND TOWN

	/t/	/d/	/id/
1			
2			
3			
4			
5			
6			
7			
8			
9			
10			

Past tense verb endings

Part 2 Directions: Listen to the person talk about visiting Japan. Write the missing verbs that you hear. Next, practice reading the paragraph with a partner. Use the correct pronunciation for the past tense verbs. <u>Past tense verb endings part 2</u>

Last year, I Traveled to Japan. It was so beautiful. I *fill in the blank* to see some local places, so I *fill in the blank* to many people and *fill in the blank* tried to make friends. I made some Japanese friends and they *fill in the blank* some Japanese food for me. We also*fill in the blank* around Tokyo and*fill in the blank* in a nearby forest. It was a great time. I really *fill in the blank* visiting Japan.

Chapter 5 Review

In this chapter, you learned about:

- Directions in a city
- Talking about houses
- Using ordinal and cardinal numbers
- Past tense verb endings

Extra Listening Practice

Listen as a group of people talk about what is their favorite city outside of their country.

Six people share the best place to live in their country.

Keren talks about some of the interesting places she has visited in the world.

Listen to six people discuss where they would rather live. Mark and Todd debate the city and the country.

COMMUNICATING ABOUT HOBBIES AND ROUTINES

In this chapter, you will learn about:

- Agreeing and disagreeing in English
- Using adverbs of frequency to discuss routines

Discussion Questions:



Rowing boat at a lake, by Hschmider, CCO

Look at the picture above. What hobbies can be done in the place in the picture?

• What are three of your favorite hobbies?

- Do you prefer indoor or outdoor hobbies? Why?
- How often do you do your hobbies?

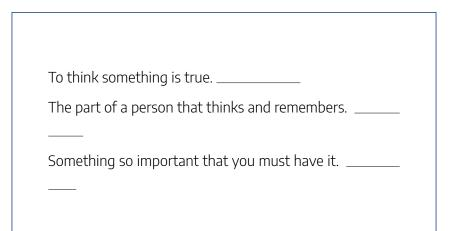
Chapter 6 Vocabulary

believe (v.) reason(n.) experience (n./v.) create (v.) outdoors (n.)

mind (n.) artistic (adj.) foreign (adj.) necessary (adj.) benefit (n.)

Part 1:

Use your dictionary to find the meaning for the vocabulary words in the box. Then write the words from the box next to their definitions below.



COMMUNICATING ABOUT HOBBIES AND ROUTINES | 100

To make or build something
A good or helpful result of something
Outside of a building; not inside
Having or showing the skill of an artist
From a different country
A fact that explains why something is how it is
A skill you get by doing something

Part 2: Syllables

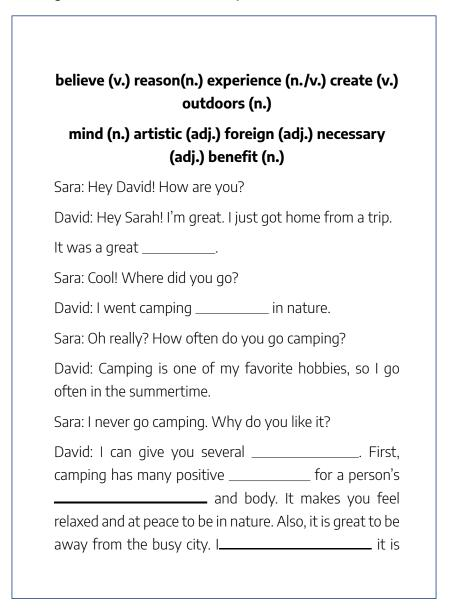
Listen to the pronunciation of the vocabulary words.

Write the number of syllables that you hear in each word. The first word has been done for you.

believe2	reason		experience
create			
outdoors necessary	mind	artistic	foreign
benefit			

Activity 1

Directions: Read the conversation and try to complete the missing words with the vocabulary words in the box.



important and______ to take a break from the crowded city sometimes. In my opinion, camping is the best way to relax.

Sara: That sounds great. I should try it.

David: Yes, you should. What are your hobbies, Sara?

Sara: Well, I like traveling to _____ countries and I

also like to_____ things. I enjoy being

_____ and doing things like drawing

and painting.

David: Cool. Those sound-like great hobbies, too. Sara: Thanks. I have to go now, so I'll see you around.

David: OK! Nice to talk to you. See you later.



Now <u>listen</u> and check your answers. After, practice reading the conversation with a partner.

Grammar Tip: Agreeing and Disagreeing



Swimmer, by Skeeze, CCO



```
Tennis, by Roby0059,CC0
```

1. I love running!

- 2. I don't like video games.
- 3. I hate sports.
- 4. I love homework.
- 5. I love going to the gym.
- 6. I hate cooking!
- 7. I love reading about politics.
- 8. I enjoy driving cars.

Question: Do you prefer tennis or swimming? Why?It is important to know how to agree or disagree with someone or something. In English, there are some easy phrases you can use:

Partner A: Read statements #1-4 below to your partner.

Partner B: Agree or disagree with your partner using the phrases above. Then switch roles for statements #5-8.

Listening Practice: Agreeing and Disagreeing



Part 1 Directions:

Listen to the conversations. Does the person agree or disagree with their friend? Circle agree or disagree.

- Agree Disagree

Part 2 Directions:



Jogger, by Antranias CCO



Photograp her by Jarmoluk CCO Look at the two pictures of hobbies above. What are the hobbies? Which hobby has more benefits? Why? Discuss your answer with your partner.

Speaking Fluency Practice

Directions: Find a classmate who says "yes" to the questions below. If the classmate you ask says "no", ask a different classmate. Write the name of the personwho says "yes".

Question

- 1. Do you believe a hobby can make a person happy?
- 2. Do you like to create artistic things in your free time?
- 3. Do you like physically challenging hobbies?
- 4. Do you have experience trying many kinds of hobbies?
- 5. Do you think having a hobby is a necessary part of life?
- 6. Do you have a hobby that you do every day?
- 7. Do you like to visit foreign countries?
- 8. Do you think being outdoors can bring benefits to a person's mind?

Name of classmate who says "yes"

Grammar Tip: Adverbs of frequency

To talk about routines and how often you do something, adverbs of frequency are used. Depending on how often you do something, a different adverb is used. Study the adverbs and examples below.

(0%) (5%) (10%) (25%) (70%) (90%) (100%)

Never Rarely Occasionally Sometimes Often Usually Always

Question: How often do you (verb).?

Answer: I (adverb of frequency) (verb).

Examples:

How often do you go to the gym? I rarely go to the gym.

How often do you wake up early? I often wake up early.

How often do you eat breakfast? I never eat breakfast.

Listening Practice:



Chapter 6 Activity 3 Audio Link

Listen to the person describing how often they do their hobbies. Write the missing adverbs of frequency as you hear them.

In my free time, I _____like to relax and do activities outdoors. On the weekends, I_____ take a walk or ride my bike. I _____ go hiking in the mountains. I go to the gym, but I lift weights and do exercises at home. My routine is different on weekdays. After I go to work, I ______cook dinner and read on the couch. I ______watch TV and use the internet, but I ______ _watch movies. My routine stays the same most weeks.

Speaking Activity:

Directions: Complete the table below with the activities you usually do each day of the week. Then compare schedules with your partner using the questions below. Include adverbs of frequency in your answers. Write your partner's answers in complete sentences.

	Sunday	Monday	Tuesday	Wednesday	Thursday	Friday	Saturday
morning							
afternoon							
evening							

- 1. How often do you go to the gym?
- 2. How often do you go to the library?
- 3. How often do you eat breakfast?
- 4. How often do you hang out with your friends?
- 5. How often do you go out to restaurants?

Chapter 6 Review

In this chapter, you learned about:

- Agreeing and disagreeing in English
- Using adverbs of frequency to discuss your routine and hobbies

Extra Listening Practice

Listen to what these six people would do if they had more free time in their schedules.

Alex talks with Katia about how he likes to enjoy his weekends, both alone and with company

Gareth talks about his daily routine both with his family and his work.

Amy and Paul talk about what is their typical morning routine and what they like to eat for breakfast. Eli compares her two routines in two different countries.

7. DISCUSSING JOBS

In this chapter you will learn about:

- Syllable stress in English
- Using future tense verbs



Tea Field, by Unsplash, CCO



Welder, by Voltamax, CCO

113 | DISCUSSING JOBS



Teacher, by JerryKimbrell, CCO



Soldiers, by Skeeze, CCO

Discussion Questions:

- 1. Look at the four pictures above. What jobs do the people have in the pictures?
- 2. Which job looks the hardest? Which job looks the easiest?
- 3. What education is needed for each of the jobs?
- 4. Which of the jobs would you like to do the most? Which would you like to do the least? Why?

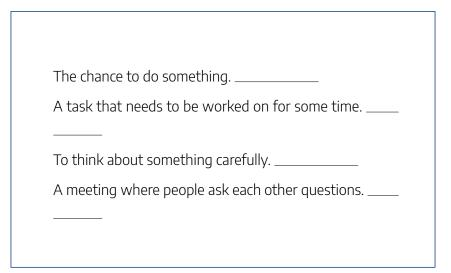
Chapter 7 Vocabulary

degree (n.) service (n.) together (adv.) consider (v.) position (n.) project (n.) opportunity (n.) interview (n./v.) successful (adj.)

demanding (adj.)

Activity 1 Part 1

Use your dictionary to find the meaning for the vocabulary words in the box. Then write the words from the box next to their definitions below.



	company that provides something to the public, like able TV or internet
Т	he place where someone or something is
_	
	Doing well at something you want; earning a lot of noney, fame or respect
	diploma earned at a university such as a Bachelor's or laster's
S	omething that needs a lot of time and hard work
_	
V	Vhen two things or two people are with each other
_	

Activity 1 Part 2 Syllables

Listen to the pronunciation of the vocabulary words. Write the number of syllables that you hear in each word. The first word has been done for you.

\frown	Chapter 7 Vocabulary		
4)	degree 2		
	service		
together			
consider			
position			
project			
opportunity			
interview			
successful			
demanding			

Activity 2

Read the conversation below and try to fill in the blank lines with the vocabulary words from the box. Do not use one word more than one time. You will not use two of the words. degree (n.), service (n.), together (adv.). consider (v.), position (n.), project (n.),

opportunity (n.), interview (n./v.), successful (adj.), demanding (adj.)

Emad: Hi Susan. How are you? I didn't see you in class last week.

Susan: Hey Emad. I'm good. I was out of town. What did I miss in class?

Emad: We talked about how to find job that match our university .

Susan: Oh, that sounds really useful. Can you give me your notes?

Emad: Sure. We can review them before our next class.

Susan: Great. Thanks. Was the lecture useful?

Emad: Yes, it was really useful. The professor told us that in order to be with our job searches in the future, we should a lot of positions.

Susan: What does that mean?

Emad: That means, we should try to get at several

different jobs. This way we will have more chances to a get a good job.

Susan: I see. That makes sense.

Emad: She also told us about the career center on campus. They offer many that help students who are looking for jobs.

Susan. That is good to know. Is there anything else I missed?

Emad: We also talked about our final for this class. I can tell you more about it later.

Susan: OK. Thanks so much for your help!

Emad: You're welcome! See you at our next class.

Susan: OK. See you then! Bye.



Now listen to the conversation and check your answers:

Chapter 7 Activity 2

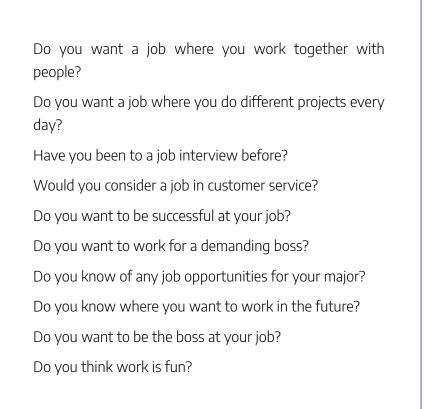
Speaking Activity: Jobs Survey

Directions: Find a classmate who says "yes" to the questions

below. If they say yes, write their name. If they say no, ask a different person. Try to get different names for each question.

Question

Name of Classmate who says "yes



DISCUSSING JOBS | 120



Notes, by Conger Design, CCO SEQ

Listening Activity: Listening for details about jobs

There are many different types of jobs, both good and bad. Listen to the 4 people talk about their jobs. After you listen, answer the questions below.



Audio link about job schedules

What is their name? What is their job? What is their work schedule? Do they like their job? Why or why not

After listening to the people talk about their jobs, answer the questions below.

Which person do you think likes their job the best?

Which person likes their job the least?

In your opinion, which of the jobs is the most difficult? Why?

Which of the jobs seems the easiest? Why?

Part 3 Directions

Think about all the jobs you know about in English. Make a list below of the easiest and the hardest jobs you can think of. Then compare your list with a partner and discuss your opinions. Do you have any of the same jobs on your lists? Which of the jobs would you like to do the most? Why?

Easy jobs

Difficult jobs

Speaking Tip: Syllable Stress

A: Did you say your major is teaching English?

B: No! I said teaching **SPA** nish.

When you need to stress or emphasize a word in English so another person understands you, you can pronounce the syllables of the word differently. This is called "stress".

Syllable stress= Making a word or syllable louder or higher, so it is noticed by listeners.

Rules:

Stress the first syllable of: Most two-syllable nouns (examples: *PEN*cil, *JACK*et)

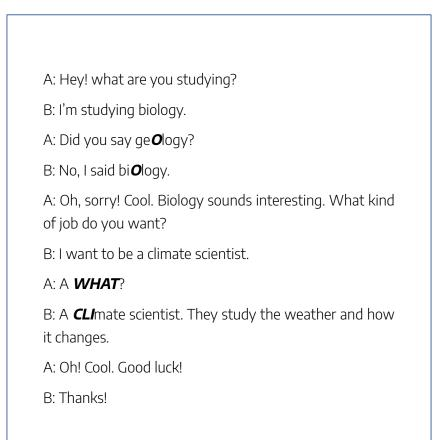
Most two-syllable adjectives (examples: *LOVE*ly, *HAP*py)

Stress the last syllable of: Most two-syllable verbs (examples: re*QUIRE*, de*CIDE*)

Stress the middle syllable of: Most three syllable words (to*MA*to, com*PU*ter)

Practice

Read the conversation below with a partner. Practice saying the stressed syllables louder and higher.



Homework Activity: Jobs Survey

Directions: Practice speaking English outside the classroom. Introduce yourself to 4 Americans. Tell them you are an English student and ask them if they can help with you with your homework. When you are finished, say 'thank you'.

Ask each person the questions below. Listen and write their answers.

What is your job? How many hours do you work every week? Do you like your job? Why or why not? What is your dream job?

What is your job?

How many hours do you work every week?

Do you like your job? Why or why not?

What is your dream job?

What is your job?

125 | DISCUSSING JOBS

How many hours do you work every week? Do you like your job? Why or why not? What is your dream job?

What is your job? How many hours do you work every week? Do you like your job? Why or why not? What is your dream job?

Grammar Tip: Future Tense

In English, there are two common ways to talk about future plans or events:

Future plans that are already made use the form: "be going to" + another verb.

I am going to study in France next year.

She is going to take a class with that professor next semester.

Are you going to get a job when you graduate?

Facts or promises use the form: "will" + another verb.

The semester will start on Monday.

I will call you after class. I promise!

She will be late to work today.

Practice:

Directions: Work with a partner to complete the conversation using the future tense. Think carefully about which form to use. Then practice reading the conversation together.

A: Hey! (you / study) here next semester?

B: Hey! No, (I / plan) to study here because I have a job offer.

A: Cool! When (you / start) the job?

B: (I /start) next April.

A: Where is the job?

B: (the job/ be) in San Francisco.

A: Wow! That's great! I hope it is a good job.

B: Thanks!! Me too!

Speaking Fluency Practice

Directions: Read the questions below and think about your answers. Then discuss the questions with a partner or in a small group.

- Does the job you want require a specific university degree? Which degree?
- 2. Do you want to work in customer service? Why or why not?
- 3. Do you want a job that is physically demanding? Why or why not?
- 4. What kind of projects do you enjoy doing?
- 5. Are there lots of opportunities for jobs in your country?
- 6. What does it take to be successful in a job?
- 7. Have you been to a job interview before? Did you get the position?
- 8. What is a normal salary for a beginning job in your country?
- 9. What kind of job does your (father /mother / sister/ brother) have?



Welder, by Pexels, CCO

Chapter 7 Review

In this chapter, you learned about:

- Jobs and majors in English
- Syllable stress
- Using future tense verbs

Extra Listening Practice

Jeff and Tim talk about some cool jobs that they would love to have.

129 | DISCUSSING JOBS

Hear six different people talk about what their dream job would be.

Carl and Beth are looking for jobs. Listen to them talk about jobs they like and dislike.

In this segment, six people talk about their first job.

Hear six different people talks about jobs they would not want to have.



SCRIPT AND ANSWER KEY

Chapter 1

Listening activity 1 script

Kaori is an English learner from Japan. She is in her first semester at a university in the U.S. state of Oregon. She is very excited to be learning English. In class, Kaori feels a little shy and mostly sits by another Japanese student. Together they translate words and talk in Japanese during the break. Sometimes her teacher calls her name to answer questions, but otherwise, Kaori doesn't raise her hand or speak much during class. She is afraid of making a mistake when she speaks. On the weekends, Kaori chats with her family in Japan and watches movies in Japanese on the computer. Kaori has been in the United States for two months now, but she doesn't feel like her speaking and listening skills are improving. She is disappointed.

Listening activity 2 script

Kaori, an English student from Japan, went to talk with her teacher about her listening and speaking skills. She told her teacher that she didn't feel like she was improving, and that she was having a hard time with her English studies. Her teacher gave her some ideas, and Kaori tried some of them that week. Instead of sitting by the other Japanese student in her class, Kaori sat by Mohammed, a student from Kuwait.

131 | SCRIPT AND ANSWER KEY

They spoke in English the whole class and agreed to be study partners outside of class as well. Kaori also started going to the conversation partners and practiced her English outside of class. In class, Kaori tried raising her hand when the teacher asked questions. Suddenly, Kaori felt like her English was really improving. The changes that she made helped her learn English more quickly and easily.

Activity 3 Answer Key

On the first day of English class, there is a lot of information that you will talk about and discuss with your teacher and classmates. It is very important that you pay attention, so you don't miss anything. Your teacher will ask you questions and will wait for your response. In American classrooms, the environment is interactive, which means the teacher and the students talk to each other a lot. Also, it is common for the students to talk in groups or pairs a lot and share ideas or opinions about something. On the first day, your teacher might share a new learning strategy or tip that will help increase your success in the class. Before too long, you will have a lot of knowledge in your brain, and you will improve your English in no time. You might even use your new English skills to apply for a student job or a place on a university team! Good luck!

Chapter 2

Activity 1 A script

Hello, my name is Samantha. I'm nineteen years old and I'm from the United States. I have a big family with 6 brothers and two dogs. I graduated from high school last year. Now I'm at a freshman at a university in California. My major is Business. This semester I'm taking 3 classes. I'm really busy, but I like college so far. In the future I would like to work in advertising. I am interested in social media and like using the internet in my free time. I don't really like watching TV that much, but I like taking pictures with my camera around my neighborhood.

Activity 1 B script

My grandma also lives with us. Because she is from a different generation, she has different interests. She is 89 years old and used to be a teacher. She worked in an elementary school for 39 years teaching children math. She loved her job. These days she spends her time doing crossword puzzles and reading books. She doesn't like technology or using the internet, but she loves gardening and being outside. I like spending time with her outside, too.

Activity Listening for third person "s" Answers

1) a) like

133 | SCRIPT AND ANSWER KEY

- 2) b) plays
- 3) a) take
- 4) b) eats
- 5) a) read
- 6) a) ride
- 7) a) speak

Activity 2: Answers

Abdullah: Hey Amy, how are you?

Amy: Hi Abdullah, I'm good. How are you?

Abdullah: I'm good. I'm working on a project for my class.

Amy: Oh, really? What is it about?

Abdullah: I have to describe my interests for a presentation.

Amy: Oh, that sounds interesting. What are your favorite activities to do?

Abdullah: Well, I'm a really social person, so I like to hang out with friends and do things in my community. What about you?

Amy: Me too! I'm also a social person, but I like to do individual activities as well.

Abdullah: Tell me more. Like what?

Amy: For example, I really enjoy reading. Do you?

Abdullah. Yes, I do. But, I believe this hobby was more popular in previous generations in my country.

Amy: Really?

Abdullah: Yes, today people my age like to use social media and the internet.

Amy. Cool. I understand. I think it's the same in my country.

Abdullah. Cool. I think it's that way in many countries now. Well, I have to go now. See you around!

Amy: OK. Nice talking to you. Good luck on your project!

Chapter 3

Activity 2 Answers

Sam : Hey Tina! I haven't seen you all year! How was your trip to Brazil last year?

Tina: Hey Sam! I know! It's been a long time since I've seen you. My trip was great. I had a few challenges that were kind of difficult, but it was a good trip overall.

135 | SCRIPT AND ANSWER KEY

Sam: How did you decide to visit Brazil? Had you traveled there before?

Tina: No, I hadn't, but my friend introduced me to some Brazilian people and they were very nice, so I bought a ticket and went.

Sam: Cool! Do you remember any interesting things that you did while you were there?

Tina: Well, my friend that I went with actually produces short travel films, so he made a movie about our trip. It shows all the places we went. I'll give you the website, so you can watch it.

Sam: Wow! That sounds great! It's not easy to travel with a friend. Did you argue or fight with each other ?

Tina: No, not really. We got along great, and we had so much fun.

Sam: That's great to hear. Would you return in the future?

Tina: Yes, definitely! If I have the ability, I will return in the future.

Sam: Cool. Well, it's great to see you!

Tina: You too! See you around!

Sam: See you! Bye!

Chapter 4

Activity 2 Answers

It's important to know where food comes from. Do you know where yours comes from? In the United States, a lot of food goes through a long process before it arrives in the grocery store. Some products like milk are produced nationally, meaning in the United States. However, some products are international and are imported from other countries. Let's look at some specific examples. Most beef in the United States is produced nationally. For this reason, the quality of beef is good in the United States. It is fresh. However, some fruits, like mangos or coconuts are not grown in the U.S. They are shipped to the U.S. from other countries. Some people avoid eating foods that are not local. It is a good idea, but sometimes, this increases the price of some foods. Some shoppers allow themselves to buy international products once in awhile, but not often. Other shoppers don't care and buy whatever is the cheapest. In the U.S., you can find almost any product. Next time, think about where something came from when you buy it! Look for the sticker on the label.

Listening for contractions Answers

Conversation 1

Do you know how to make lasagna?

1. No, I don't.

137 | SCRIPT AND ANSWER KEY

Can you teach me?

1. No, I Can't. I Don't know how either.

Conversation 2

Hi, is Bob home?

- 1. No, he isn't.
- 2. Is Sheila?
- 3. No, she isn't.

Conversation 3

Hey, we're going to the cafe. Want to come?

- 1. No, I shouldn't. I've got some things to do.
- 2. Ok. We won't be there long. I'll call you later.
- 3. Ok!

Chapter 5

Activity 1 answers

Amy: Hi Abdullah. What's new? I haven't seen you in a long time!

Abdullah: Hey, Amy! Actually, a lot has changed in my life recently. I graduated from my university, and now I'm looking for a new home.

Amy: Wow! Congratulations on finishing university. Where are you looking for a home?

Abdullah: Well, I'd like to stay in this region. I really like this area.

Amy: Are you looking to rent or purchase a home?

Abdullah: Well, right now, I think I'd like to rent.

Amy: Cool. I actually know an available apartment.

Abdullah: Really? Tell me about it.

Amy: It's a modern apartment and is located downtown by lots of businesses. It has a lot of windows with natural light. It's also close to public transportation.

Abdullah: That sounds great.

Amy: I agree. And because the population is not very high in the neighborhood, the apartments are more affordable.

Abdullah: Yes, this is a great advantage.

Amy: If you like the way this apartment sounds, I can give you the number to call.

Abdullah: Great. I really appreciate that. Thank you so much, Amy!

Amy: You're welcome, Abdullah! See you around! Bye!

139 | SCRIPT AND ANSWER KEY

Past tense verb endings Answers

Past tense verb endings part 2

Last year, I traveled to Japan.

It was so beautiful. I wanted to see some local places, so I Talked to many people and tried to make friends. I made some Japanese friends and they cooked some Japanese food for me. We also walked around Tokyo and hiked in a nearby forest. It was a great time. I really liked visiting Japan.

Row 1 Column 1 stopped, Row 2 Column 3 visited, Row 3 Column 2 opened, Row 4 Column 3 Painted, Row 5 Column 2 remembered, Row 6 Column 1 helped, Row 7 Column 1 worked, Row 8 Column 3 Tasted, Row 9 Column 2 saved, Row 10 Column 1 Missed

Chapter 6

Activity 1 script

Sara: Hey David! How are you?

David: Hey Sarah! I'm great. I just got home from a trip. It was a great experience.

Sara: Cool! Where did you go?

David: I went camping outdoors in nature.

Sara: Oh really? How often do you go camping?

David: Camping is one of my favorite hobbies, so I go often in the summertime.

Sara: I never go camping. Why do you like it?

David: I can give you several reasons. First, camping has many positive benefits for a person's mind and body. It makes you feel relaxed and at peace to be in nature. Also, it is great to be away from the busy city. I believe it is important and necessary to take a break from the crowded city sometimes. In my opinion, camping is the best way to relax.

Sara: That sounds great. I should try it.

David: Yes, you should. What are your hobbies, Sara?

Sara: Well, I like traveling to foreign countries and I also like to create things. I enjoy being artistic and doing things like drawing and painting.

David: Cool. Those sound-like great hobbies, too.

Sara: Thanks. I have to go now, so I'll see you around.

David: OK! Nice to talk to you. See you later.

Activity 2 answers

- 1. Disagree
- 2. Agree
- 3. Disagree

- 4.
- 5. Disagree
- 6. Disagree
- 7. Agree

Activity 3 script and answers

In my free time, I always like to relax and do activities outdoors. On the weekends, I usually take a walk or ride my bike. I sometimes go hiking in the mountains. I never go to the gym, but I occasionally lift weights and do exercises at home. My routine is different on weekdays. After I go to work, I usually cook dinner and read on the couch. I sometimes watch TV and use the internet, but I rarely watch movies. My routine stays the same most weeks.

Chapter 7

Activity 1 Answers

Emad: Hi Susan. How are you? I didn't see you in class last week.

Susan: Hey Emad. I'm good. I was out of town. What did I miss in class?

Emad: We talked about how to find job opportunities that match our university degrees.

Susan: Oh, that sounds really useful. Can you give me your notes?

Emad: Sure. We can review them together before our next class.

Susan: Great. Thanks. Was the lecture useful?

Emad: Yes, it was really useful. The professor told us that in order to be successful with our job searches in the future, we should consider a lot of positions.

Susan: What does that mean?

Emad: That means, we should try to get interviews at several different jobs. This way we will have more chances to a get a good job.

Susan: I see. That makes sense.

Emad: She also told us about the career center on campus. They offer many services that help students who are looking for jobs.

Susan. That is good to know. Is there anything else I missed?

Emad: We also talked about our final project for this class. I can tell you more about it later.

Susan: OK. Thanks so much for your help!

Emad: You're welcome! See you at our next class.

Susan: OK. See you then! Bye.